Savage Enterprises

Sample 240-010522-254

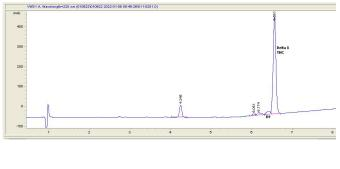
Grape Ape

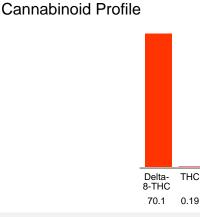
Sample Submitted: 01-05-2022; Report Date: 01-07-2022

Grape Ape

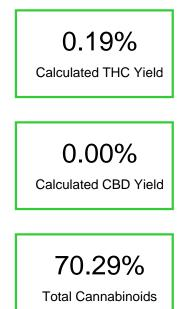
Distillate

Chromatogram





Cannabinoid Profile by HPLC



Cannabinoid	% wt	mg/g
Delta-8-THC	70.1	701.0
THC	0.19	1.9
Total Cannabinoids	70.29	702.9
Calculated THC Yield	0.19	1.90
Calculated CBD Yield	0.00	0.00
Calculated Maximum THC Yield = TH	C + 0.877 * THCA	
Calculated Maximum CBD Yield = CB	D + 0.877 * CBDA	

Marin Analytics, LLC 250 Bel Marin Keys Blvd, Suite D4 Novato, CA 94949

415-936-6477 / sarabiancalana1@gmail.com

Sara Biancala

Sara Biancalana Chief Scientist

Cannabinoid Profile

Savage Enterprises

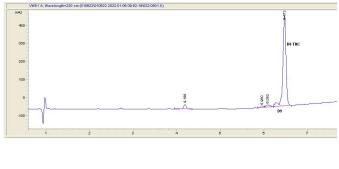
Sample 240-010522-277

GSC

Sample Submitted: 01-05-2022; Report Date: 01-07-2022

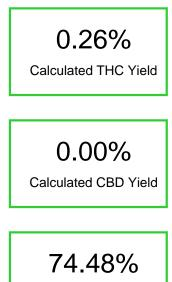
GSC Distillate

Chromatogram





Cannabinoid Profile by HPLC



Total Cannabinoids

Cannabinoid	% wt	mg/g
Delta-8-THC	74.22	742.2
THC	0.26	2.6
Total Cannabinoids	74.48	744.8
Calculated THC Yield	0.26	2.60
Calculated CBD Yield	0.00	0.00
Calculated Maximum THC Yield = THC + 0.877 * THCA		
Calculated Maximum CBD Yield = CBD + 0.877 * CBDA		

Marin Analytics, LLC 250 Bel Marin Keys Blvd, Suite D4 Novato, CA 94949

415-936-6477 / sarabiancalana1@gmail.com

Sara Biancal

Sara Biancalana Chief Scientist

Cannabinoid Profile

Savage Enterprises

Sample 240-010522-257

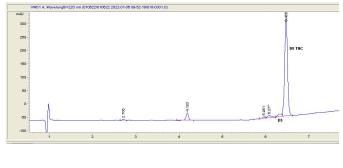
Headband

Sample Submitted: 01-05-2022; Report Date: 01-07-2022

Headband

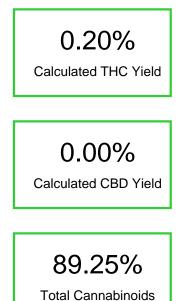
Distillate

Chromatogram





Cannabinoid Profile by HPLC



Cannabinoid	% wt	mg/g
Delta-8-THC	89.05	890.5
THC	0.2	2.0
Total Cannabinoids	89.25	892.5
Calculated THC Yield	0.20	2.00
Calculated CBD Yield	0.00	0.00
Calculated Maximum THC Yield = THC + 0.877 * THCA		
Calculated Maximum CBD Yield = CBD + 0.877 * CBDA		

Marin Analytics, LLC 250 Bel Marin Keys Blvd, Suite D4 Novato, CA 94949

415-936-6477 / sarabiancalana1@gmail.com

Sara Biancal

Sara Biancalana Chief Scientist

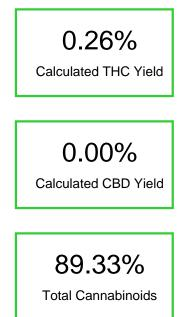
Savage Enterprises

Sample 240-010522-278

Mai Tai

Sample Submitted: 01-05-2022; Report Date: 01-07-2022

Cannabinoid Profile by HPLC



Cannabinoid	% wt	mg/g
Delta-8-THC	89.07	890.7
THC	0.26	2.6
Total Cannabinoids	89.33	893.3
Calculated THC Yield	0.26	2.60
Calculated CBD Yield	0.00	0.00
Calculated Maximum THC Yield = THC + 0.877 * THCA		
Calculated Maximum CBD Yield = CBD + 0.877 * CBDA		

Marin Analytics, LLC 250 Bel Marin Keys Blvd, Suite D4 Novato, CA 94949

415-936-6477 / sarabiancalana1@gmail.com

Sara Biancala

Sara Biancalana Chief Scientist

Cannabinoid Profile

Savage Enterprises

Sample 240-010522-279

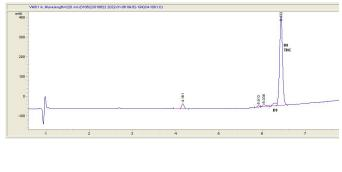
Sunset Sherbet

Sample Submitted: 01-05-2022; Report Date: 01-07-2022

Sunset Sherbet

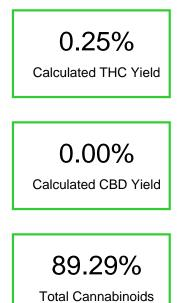
Distillate

Chromatogram





Cannabinoid Profile by HPLC



Cannabinoid	% wt	mg/g
Delta-8-THC	89.04	890.4
ТНС	0.25	2.5
Total Cannabinoids	89.29	892.9
Calculated THC Yield	0.25	2.50
Calculated CBD Yield	0.00	0.00
Calculated Maximum THC Yield = THC + 0.877 * THCA		
Calculated Maximum CBD Yield = CBD + 0.877 * CBDA		

Marin Analytics, LLC 250 Bel Marin Keys Blvd, Suite D4 Novato, CA 94949

415-936-6477 / sarabiancalana1@gmail.com

Sara Biancal

Sara Biancalana Chief Scientist

Cannabinoid Profile

Savage Enterprises

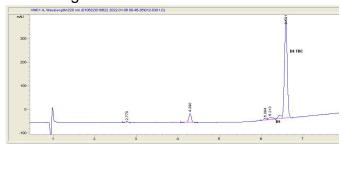
Sample 240-010522-258

Tahoe OG

Sample Submitted: 01-05-2022; Report Date: 01-07-2022

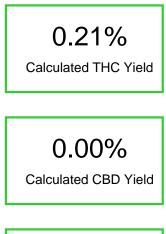
Tahoe OG

Chromatogram





Cannabinoid Profile by HPLC



88.90%

Total Cannabinoids

Cannabinoid	% wt	mg/g
Delta-8-THC	88.69	886.9
THC	0.21	2.1
Total Cannabinoids	88.90	889.0
Calculated THC Yield	0.21	2.10
Calculated CBD Yield	0.00	0.00
Calculated Maximum THC Yield = THC + 0.877 * THCA		
Calculated Maximum CBD Yield = CBD + 0.877 * CBDA		

Marin Analytics, LLC 250 Bel Marin Keys Blvd, Suite D4 Novato, CA 94949

415-936-6477 / sarabiancalana1@gmail.com

Dara Biancala

Sara Biancalana Chief Scientist

Cannabinoid Profile

Savage Enterprises

Sample 240-010522-276

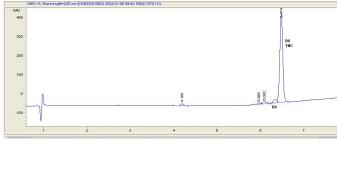
Berry Gelato

Sample Submitted: 01-05-2022; Report Date: 01-07-2022

Berry Gelato

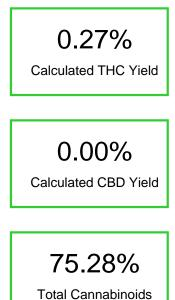
Distillate

Chromatogram





Cannabinoid Profile by HPLC



Cannabinoid	% wt	mg/g
Delta-8-THC	75.01	750.1
ТНС	0.27	2.7
Total Cannabinoids	75.28	752.8
Calculated THC Yield	0.27	2.70
Calculated CBD Yield	0.00	0.00
Calculated Maximum THC Yield = THC + 0.877 * THCA		
Calculated Maximum CBD Yield = CBD + 0.877 * CBDA		

Marin Analytics, LLC 250 Bel Marin Keys Blvd, Suite D4 Novato, CA 94949

415-936-6477 / sarabiancalana1@gmail.com

Sara Biancala

Sara Biancalana Chief Scientist

Savage Enterprises

Sample 240-010522-253

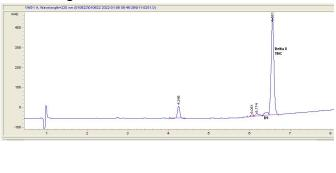
Double Bubble OG

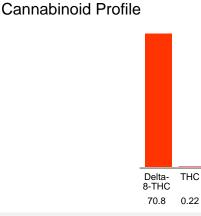
Sample Submitted: 01-05-2022; Report Date: 01-07-2022

Double Bubble OG

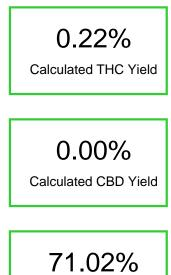
Distillate

Chromatogram





Cannabinoid Profile by HPLC



Total Cannabinoids

Cannabinoid	% wt	mg/g
Delta-8-THC	70.8	708.0
THC	0.22	2.2
Total Cannabinoids	71.02	710.2
Calculated THC Yield	0.22	2.20
Calculated CBD Yield	0.00	0.00
Calculated Maximum THC Yield = THC + 0.877 * THCA Calculated Maximum CBD Yield = CBD + 0.877 * CBDA		

Marin Analytics, LLC 250 Bel Marin Keys Blvd, Suite D4 Novato, CA 94949

415-936-6477 / sarabiancalana1@gmail.com

Sara Biancal

Sara Biancalana Chief Scientist