Analysis Report

Lifted Made

Sample 226-011422-257


Urb: Cupcake Kush Live Resin

Sample Submitted: 01-14-2022; Report Date: 01-16-2022

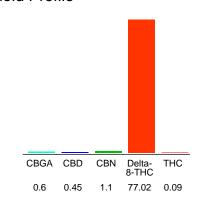
Urb: Cupcake Kush Live Resin

Distillate

Chromatogram



Cannabinoid Profile



Cannabinoid Profile by HPLC

0.09%
Calculated THC Yield

0.45%
Calculated CBD Yield

79.26%

Total Cannabinoids

Cannabinoid	% wt	mg/g
CBGA	0.6	6.0
CBD	0.45	4.5
CBN	1.1	11.0
Delta-8-THC	77.02	770.2
THC	0.09	0.9
Total Cannabinoids	79.26	792.6
Calculated THC Yield	0.09	0.90
Calculated CBD Yield	0.45	4.50
Calculated Maximum THC Yield = THC + 0.877 * THCA		

Notes: THC-O 4.85% based on percentage in the chromatogram; no reference standard is available.

Calculated Maximum CBD Yield = CBD + 0.877 * CBDA

Marin Analytics, LLC 250 Bel Marin Keys Blvd, Suite D4 Novato, CA 94949

415-936-6477 / sarabiancalana1@gmail.com

Sara Biancalana

Analysis Report

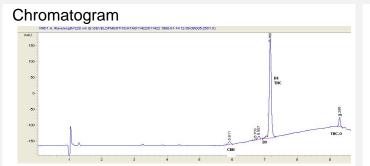
Lifted Made

Sample 226-011422-259

Urb: Goji Gelato Live Resin

Sample Submitted: 01-14-2022; Report Date: 01-16-2022

Urb: Goji Gelato Live Resin



Cannabinoid Profile



Cannabinoid Profile by HPLC

0.11%

Calculated THC Yield

0.00%

Calculated CBD Yield

80.12%

Total Cannabinoids

Cannabinoid	% wt	mg/g
CBN	1.1	11.0
Delta-8-THC	78.91	789.1
THC	0.11	1.1
Total Cannabinoids	80.12	801.2
Calculated THC Yield	0.11	1.10
Calculated CBD Yield	0.00	0.00
Calculated Maximum THC Yield = THG	C + 0.877 * THCA	

Notes: THC-O 5.16% based on percentage in the chromatogram; no reference standard is available.

Calculated Maximum CBD Yield = CBD + 0.877 * CBDA

Marin Analytics, LLC 250 Bel Marin Keys Blvd, Suite D4 Novato, ĆA 94949

415-936-6477 / sarabiancalana1@gmail.com

Analysis Report

Lifted Made

Sample 226-011422-258


Urb: Gruntz Live Resin

Sample Submitted: 01-14-2022; Report Date: 01-16-2022

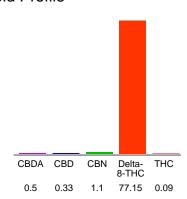
Urb: Gruntz Live Resin

Distillate

Chromatogram



Cannabinoid Profile



Cannabinoid Profile by HPLC

0.09%

Calculated THC Yield

0.77%

Calculated CBD Yield

79.17%

Total Cannabinoids

Cannabinoid	% wt	mg/g
CBDA	0.5	5.0
CBD	0.33	3.3
CBN	1.1	11.0
Delta-8-THC	77.15	771.5
THC	0.09	0.9
Total Cannabinoids	79.17	791.7
Calculated THC Yield	0.09	0.90
Calculated CBD Yield	0.77	7.69

Calculated Maximum THC Yield = THC + 0.877 * THCA Calculated Maximum CBD Yield = CBD + 0.877 * CBDA

Notes: THC-O 4.92% based on percentage in the chromatogram; no reference standard is available.

Marin Analytics, LLC

250 Bel Marin Keys Blvd, Suite D4 Novato, CA 94949

415-936-6477 / sarabiancalana1@gmail.com

Sara Biancalana

Analysis Report

Lifted Made

Sample 226-011422-255


Urb: Sweet Island OG Live Resin

Sample Submitted: 01-14-2022; Report Date: 01-16-2022

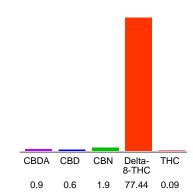
Urb: Sweet Island OG Live Resin

Distillate

Chromatogram



Cannabinoid Profile



Cannabinoid Profile by HPLC

0.09% Calculated THC Yield

1.39% Calculated CBD Yield

80.93%

Total Cannabinoids

Cannabinoid	% wt	mg/g
CBDA	0.9	9.0
CBD	0.6	6.0
CBN	1.9	19.0
Delta-8-THC	77.44	774.4
THC	0.09	0.9
Total Cannabinoids	80.93	809.3
Calculated THC Yield	0.09	0.90
Calculated CBD Yield	1.39	13.89
Calculated Maximum THC Yield = TH	IC + 0.877 * THCA	

Calculated Maximum CBD Yield = CBD + 0.877 * CBDA

Notes: THC-O 4.41% based on percentage in the chromatogram; no reference standard is available.

Marin Analytics, LLC 250 Bel Marin Keys Blvd, Suite D4 Novato, CA 94949

415-936-6477 / sarabiancalana1@gmail.com

Sara Biancala Sara Biancalana

Chief Scientist

Analysis Report

Lifted Made

Sample 226-011422-254


Urb: Blue Watermelon Live Resin

Sample Submitted: 01-14-2022; Report Date: 01-16-2022

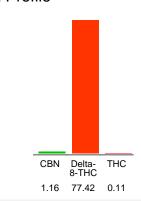
Urb: Blue Watermelon Live Resin

Distillate

Chromatogram



Cannabinoid Profile



Cannabinoid Profile by HPLC

0.11%

Calculated THC Yield

0.00%

Calculated CBD Yield

Cannabinoid	% Wt	mg/g
CBN	1.16	11.6
Delta-8-THC	77.42	774.2
THC	0.11	1.1
Total Cannabinoids	78.69	786.9
Calculated THC Yield	0.11	1.10
Calculated CBD Yield	0.00	0.00

Calculated Maximum THC Yield = THC + 0.877 * THCA Calculated Maximum CBD Yield = CBD + 0.877 * CBDA

Notes: THC-O 5% based on percentage in the chromatogram; no reference standard is available.

78.69%

Total Cannabinoids

Marin Analytics, LLC

250 Bel Marin Keys Blvd, Suite D4 Novato, CA 94949

415-936-6477 / sarabiancalana1@gmail.com

Sara Biancalana

Analysis Report

Lifted Made

Sample 226-011422-256


Urb: Cali Lemon Dream Live Resin

Sample Submitted: 01-14-2022; Report Date: 01-16-2022

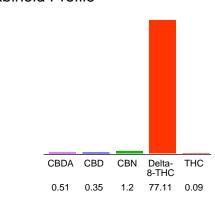
Urb: Cali Lemon Dream Live Resin

Distillate

Chromatogram



Cannabinoid Profile



Cannabinoid Profile by HPLC

0.09%
Calculated THC Yield

0.80% Calculated CBD Yield

79.26%

Total Cannabinoids

Cannabinoid	% wt	mg/g
CBDA	0.51	
		• • • •
CBD	0.35	3.5
CBN	1.2	12.0
Delta-8-THC	77.11	771.1
THC	0.09	0.9
Total Cannabinoids	79.26	792.6
Calculated THC Yield	0.09	0.90
Calculated CBD Yield	0.80	7.97
Calculated Maximum THC Viold - TH	IC + 0 977 * TUCA	

Calculated Maximum THC Yield = THC + 0.877 * THCA Calculated Maximum CBD Yield = CBD + 0.877 * CBDA

Notes: THC-O 4.75% based on percentage in the chromatogram; no reference standard is available.

Marin Analytics, LLC 250 Bel Marin Keys Blvd, Suite D4 Novato, CA 94949

415-936-6477 / sarabiancalana1@gmail.com

Sara Biancala
Sara Biancalana