Sample 588-092322-006

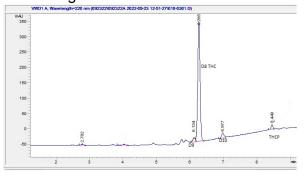
Batch/Lot # DPPE25722

Wavy THCp- Pineapple Express Batch/Lot # DPPE25722 Sample Submitted: 09-23-2022; Report Date: 09-23-2022

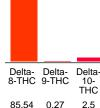
Wavy THCp- Pineapple Express

Distillate

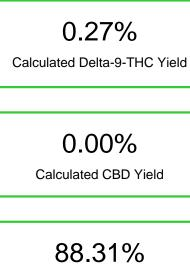
Chromatogram



Cannabinoid Profile



Cannabinoid Profile by HPLC



Total Cannabinoids

Cannabinoid mg/g % wt Delta-8-THC 85.54 855.4 Delta-9-THC 0.27 2.7 Delta-10-THC 2.5 25.0 **Total Cannabinoids** 88.31 883.1 **Calculated Delta-9-THC Yield** 0.27 2.70 Calculated CBD Yield 0.00 0.00 Calculated Maximum Delta-9-THC Yield = Delta-9-THC + 0.877 * THCA Calculated Maximum CBD Yield = CBD + 0.877 * CBDA

Notes: THCp 2.1%.

Marin Analytics, LLC 250 Bel Marin Keys Blvd, Suite D4 Novato, CA 94949

415-936-6477 / sarabiancalana1@gmail.com

Dara Biancalo

Sara Biancalana Chief Scientist

Sample 588-092322-007

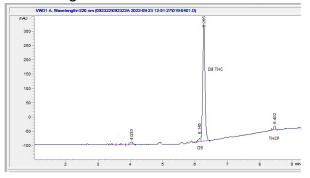
Wavy THCp- Ice Cream Cake Batch/Lot # DPIC25722

Batch/Lot # DPIC25722

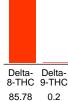
Sample Submitted: 09-23-2022; Report Date: 09-23-2022

Wavy THCp- Ice Cream Cake Distillate

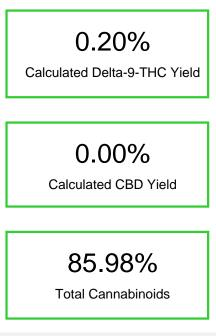
Chromatogram



Cannabinoid Profile



Cannabinoid Profile by HPLC



Cannabinoid mg/g % wt Delta-8-THC 85.78 857.8 Delta-9-THC 0.2 2.0 **Total Cannabinoids** 85.98 859.8 Calculated Delta-9-THC Yield 0.20 2.00 **Calculated CBD Yield** 0.00 0.00 Calculated Maximum Delta-9-THC Yield = Delta-9-THC + 0.877 * THCA Calculated Maximum CBD Yield = CBD + 0.877 * CBDA

Notes: THCp 2.1%.

Marin Analytics, LLC 250 Bel Marin Keys Blvd, Suite D4 Novato, CA 94949 415-936-6477 / sarabiancalana1@gmail.com



Chief Scientist

Wavy THCp- Tangie

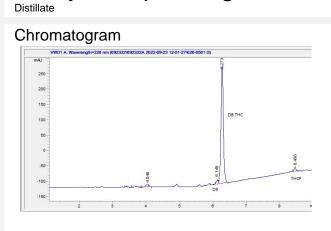
Analysis Report

Indy Extractions

Sample 588-092322-008

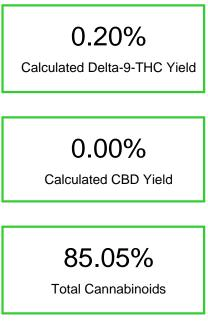
Wavy THCp- Tangie Batch/Lot # DPTA25722 Sample Submitted: 09-23-2022; Report Date: 09-23-2022

Batch/Lot # DPTA25722



Cannabinoid Profile

Cannabinoid Profile by HPLC



Cannabinoid mg/g % wt Delta-8-THC 84.85 848.5 Delta-9-THC 2.0 0.2 **Total Cannabinoids** 85.05 850.5 Calculated Delta-9-THC Yield 0.20 2.00 Calculated CBD Yield 0.00 0.00 Calculated Maximum Delta-9-THC Yield = Delta-9-THC + 0.877 * THCA Calculated Maximum CBD Yield = CBD + 0.877 * CBDA

Notes: THCp 2.2%.

Marin Analytics, LLC 250 Bel Marin Keys Blvd, Suite D4 Novato, CA 94949

415-936-6477 / sarabiancalana1@gmail.com

Sara Biancalan

Chief Scientist

Sample 588-092322-009

Wavy Delta 8- Northern Lights

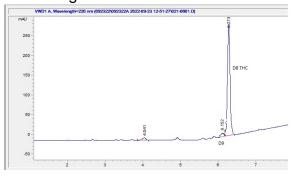
Batch/Lot # D8NL25822

Batch/Lot # D8NL25822 Sample Submitted: 09-23-2022; Report Date: 09-23-2022

Wavy Delta 8- Northern Lights

Distillate

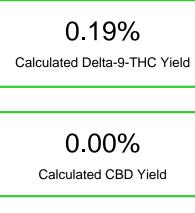
Chromatogram



Cannabinoid Profile



Cannabinoid Profile by HPLC



87.56%

Total Cannabinoids

Cannabinoid % wt mg/g Delta-8-THC 87.37 873.7 Delta-9-THC 0.19 1.9 **Total Cannabinoids** 87.56 875.6 **Calculated Delta-9-THC Yield** 0.19 1.90 **Calculated CBD Yield** 0.00 0.00 Calculated Maximum Delta-9-THC Yield = Delta-9-THC + 0.877 * THCA Calculated Maximum CBD Yield = CBD + 0.877 * CBDA

Marin Analytics, LLC 250 Bel Marin Keys Blvd, Suite D4 Novato, CA 94949

415-936-6477 / sarabiancalana1@gmail.com

Sara Biancald Sara Biancalana

Chief Scientist

Sample 588-092322-010

Wavy Delta 8- Berry Gelato

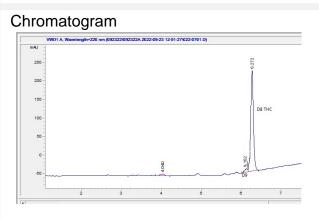
Batch/Lot # D8BG25822

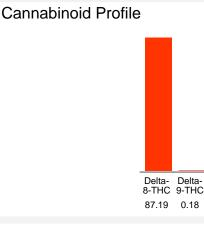
Batch/Lot # D8BG25822

Sample Submitted: 09-23-2022; Report Date: 09-23-2022

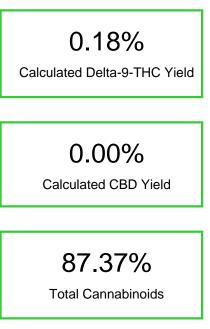
Wavy Delta 8- Berry Gelato

Distillate





Cannabinoid Profile by HPLC



Cannabinoid % wt mg/g Delta-8-THC 87.19 871.9 Delta-9-THC 1.8 0.18 **Total Cannabinoids** 87.37 873.7 Calculated Delta-9-THC Yield 0.18 1.80 Calculated CBD Yield 0.00 0.00 Calculated Maximum Delta-9-THC Yield = Delta-9-THC + 0.877 * THCA Calculated Maximum CBD Yield = CBD + 0.877 * CBDA

Marin Analytics, LLC 250 Bel Marin Keys Blvd, Suite D4 Novato, CA 94949

415-936-6477 / sarabiancalana1@gmail.com

Dara Biancal Sara Biancalana

Chief Scientist

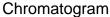
Sample 588-092322-011

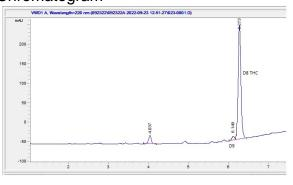
Batch/Lot # D8TL25822

Wavy Delta 8- Tropical Zkittles Batch/Lot # D8TL25822 Sample Submitted: 09-23-2022; Report Date: 09-23-2022

Wavy Delta 8- Tropical Zkittles

Distillate

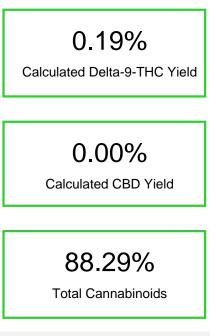




Cannabinoid Profile



Cannabinoid Profile by HPLC



Cannabinoid % wt mg/g Delta-8-THC 88.1 881.0 Delta-9-THC 0.19 1.9 **Total Cannabinoids** 88.29 882.9 Calculated Delta-9-THC Yield 0.19 1.90 **Calculated CBD Yield** 0.00 0.00 Calculated Maximum Delta-9-THC Yield = Delta-9-THC + 0.877 * THCA Calculated Maximum CBD Yield = CBD + 0.877 * CBDA

Marin Analytics, LLC 250 Bel Marin Keys Blvd, Suite D4 Novato, CA 94949



Sarab

Sara Biancalana **Chief Scientist**