## **Analysis Report**

## Savage Enterprises

### Sample 240-110521-202


Pineapple Express

Sample Submitted: 11-05-2021; Report Date: 11-06-2021

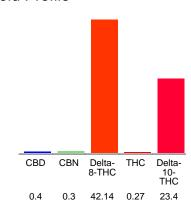
## Pineapple Express

Distillate

#### Chromatogram



#### Cannabinoid Profile



### Cannabinoid Profile by HPLC

0.27%

Calculated THC Yield

0.40%

Calculated CBD Yield

Cannabinoid	% wt	mg/g
CBD	0.4	4.0
CBN	0.3	3.0
Delta-8-THC	42.14	421.4
THC	0.27	2.7
Delta-10-THC	23.4	234.0
Total Cannabinoids	66.51	665.1
Calculated THC Yield	0.27	2.70
Calculated CBD Yield	0.40	4.00
Calculated Maximum THC Yield = THO Calculated Maximum CBD Yield = CBI		

66.51%

**Total Cannabinoids** 

Marin Analytics, LLC 250 Bel Marin Keys Blvd, Suite D4 Novato, CA 94949

415-936-6477 / sarabiancalana1@gmail.com

Sara Bianacalana
Chief Scientist

## **Analysis Report**

## Savage Enterprises

## Sample 240-110521-201


Sour Tsunami

Sample Submitted: 11-05-2021; Report Date: 11-06-2021

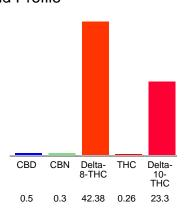
## Sour Tsunami

Distillate

#### Chromatogram



# Cannabinoid Profile



### Cannabinoid Profile by HPLC

0.26%

Calculated THC Yield

0.50%

Calculated CBD Yield

Cannabinoid	% wt	mg/g
CBD	0.5	5.0
CBN	0.3	3.0
Delta-8-THC	42.38	423.8
THC	0.26	2.6
Delta-10-THC	23.3	233.0
Total Cannabinoids	66.74	667.4
Calculated THC Yield	0.26	2.60
Calculated CBD Yield	0.50	5.00
Calculated Maximum THC Yield = THC + 0.877 * THCA		

Calculated Maximum CBD Yield = CBD + 0.877 \* CBDA

66.74%

**Total Cannabinoids** 

Marin Analytics, LLC 250 Bel Marin Keys Blvd, Suite D4 Novato, CA 94949

415-936-6477 / sarabiancalana1@gmail.com

Sara Bianacalana
Chief Scientist

## **Analysis Report**

## Savage Enterprises


## Sample 240-110521-199

Tropicana Kush

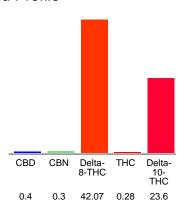
Sample Submitted: 11-05-2021; Report Date: 11-06-2021

## Tropicana Kush

#### Chromatogram



#### Cannabinoid Profile



### Cannabinoid Profile by HPLC

0.28%

Calculated THC Yield

0.40%

Calculated CBD Yield

Cannabinoid	% wt	mg/g
CBD	0.4	4.0
CBN	0.3	3.0
Delta-8-THC	42.07	420.7
THC	0.28	2.8
Delta-10-THC	23.6	236.0
Total Cannabinoids	66.65	666.5
Calculated THC Yield	0.28	2.80
Calculated CBD Yield	0.40	4.00
Calculated Maximum THC Yield = TH	IC + 0.877 * THCA	

Calculated Maximum CBD Yield = CBD + 0.877 \* CBDA

66.65%

**Total Cannabinoids** 

Marin Analytics, LLC 250 Bel Marin Keys Blvd, Suite D4 Novato, CA 94949

415-936-6477 / sarabiancalana1@gmail.com

Sara Bianacalana

Chief Scientist

## **Analysis Report**

## Savage Enterprises

## Sample 240-110521-197


Coco OG

Sample Submitted: 11-05-2021; Report Date: 11-06-2021

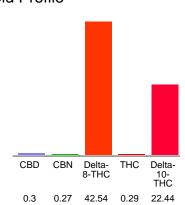
## Coco OG

Distillate

#### Chromatogram



#### Cannabinoid Profile



### Cannabinoid Profile by HPLC

0.29%

Calculated THC Yield

0.30%

Calculated CBD Yield

Cannabinoid	% wt	mg/g
CBD	0.3	3.0
CBN	0.27	2.7
Delta-8-THC	42.54	425.4
THC	0.29	2.9
Delta-10-THC	22.44	224.4
Total Cannabinoids	65.84	658.4
Calculated THC Yield	0.29	2.90
Calculated CBD Yield	0.30	3.00
Calculated Maximum THC Yield = THC + 0.877 * THCA		

Calculated Maximum CBD Yield = CBD + 0.877 \* CBDA

65.84%

**Total Cannabinoids** 

Marin Analytics, LLC 250 Bel Marin Keys Blvd, Suite D4 Novato, CA 94949

415-936-6477 / sarabiancalana1@gmail.com

Sara Biancali
Sara Bianacalana

Chief Scientist

## **Analysis Report**

## Savage Enterprises

### Sample 240-110521-198


Fruity Pebbs

Sample Submitted: 11-05-2021; Report Date: 11-06-2021

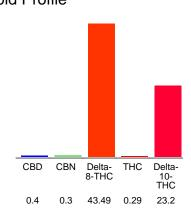
## Fruity Pebbs

Distillate

#### Chromatogram



#### Cannabinoid Profile



### Cannabinoid Profile by HPLC

0.29%

Calculated THC Yield

0.40%

Calculated CBD Yield

Cannabinoid	% wt	mg/g
CBD	0.4	4.0
CBN	0.3	3.0
Delta-8-THC	43.49	434.9
THC	0.29	2.9
Delta-10-THC	23.2	232.0
<b>Total Cannabinoids</b>	67.68	676.8
Calculated THC Yield	0.29	2.90
Calculated CBD Yield	0.40	4.00
Calculated Maximum THC Yield = TH	IC + 0.877 * THCA	

Calculated Maximum CBD Yield = CBD + 0.877 \* CBDA

67.68%

**Total Cannabinoids** 

Marin Analytics, LLC 250 Bel Marin Keys Blvd, Suite D4 Novato, CA 94949

415-936-6477 / sarabiancalana1@gmail.com

Sara Bianacalana
Chief Scientist

## **Analysis Report**

## Savage Enterprises


## Sample 240-110521-200

Lemonade Kush

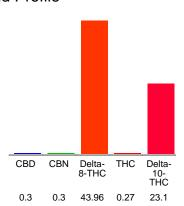
Sample Submitted: 11-05-2021; Report Date: 11-06-2021

## Lemonade Kush

#### Chromatogram



#### Cannabinoid Profile



### Cannabinoid Profile by HPLC

0.27%

Calculated THC Yield

0.30%

Calculated CBD Yield

Cannabinoid	% wt	mg/g
CBD	0.3	3.0
CBN	0.3	3.0
Delta-8-THC	43.96	439.6
THC	0.27	2.7
Delta-10-THC	23.1	231.0
Total Cannabinoids	67.93	679.3
Calculated THC Yield	0.27	2.70
Calculated CBD Yield	0.30	3.00
Calculated Maximum THC Yield = TH Calculated Maximum CBD Yield = CB		

67.93%

**Total Cannabinoids** 

Marin Analytics, LLC 250 Bel Marin Keys Blvd, Suite D4 Novato, CA 94949

415-936-6477 / sarabiancalana1@gmail.com

Sara Bianacalana

Chief Scientist